

A Supplement To The East Penn Valley & Northern Berks Merchandisers March 22, 2017

"SPRING HOME IMPROVEMENT" SUPPLEMENT TO THE EAST PENN VALLEY MERCHANDISER FOR MARCH 22, 2017





In Business over 65 Years!

Fleetwood ss over 65 Years! Building Block, Inc. Hours: Mon. - Fri. 7 240 West Main St., Fleetwood, PA 19522 • Phone: 610-944-8385 • Fax: 610-944-0827 • Online: www.fleetwoodblock.com

391 AUTHORIZED HARDSCAPING DISTRIBU

Hours: Mon. - Fri. 7 am to 5 pm; Sat. 8 am to Noon

Pavers • Retaining Walls • Masonry Supplies • Patio Blocks • Pond Supplies

We have a FULL STAFF of CERTIFIED INSTRUCTORS on Hand to HELP You on Your Projects...FREE!!!



Dos and Don'ts For Second-Floor Laundry Rooms

Laundry can be a cumbersome chore. In homes with more than one story, clothes are put in a hamper, carried down to the washer and dryer, where they are then cleaned, dried, folded and taken back upstairs to be put away. The entire process can be inefficient, which may contribute to why so many peo-ple delay doing laundry for as long as possible.

As unenjoyable as it can be, doing laundry is a necessity. Fresh clothing not only looks and smells good, it is essential to personal hygiene. One way to make the process of doing laundry go more smoothly is to consider moving the location of the laundry area. According to the National Association of Home Builders, more homeowners are moving their laundry rooms upstairs so they don't have to transport laundry baskets up and down the stairs. Before moving their laundry rooms, homeowners should take steps to safeguard their homes, and that may involve finding the ideal location for the new room. Find space for an upstairs laundry room and then consult with an engineer to be sure that the plan is feasible. An engineer and an architect can assess if a home is structurally sound enough to handle the weight and vibration of an upstairs laundry. One of the biggest concerns

with regard to moving a laundry room upstairs is the fear of flooding or leaks. There are certain steps to take to minimize these risks. Experts advise installing an easily accessible water shut-off valve. Turn off the valve when the washer is

not in use. Also, steel-braided washer hoses are more sturdy than standard hoses and are less likely to burst. Homeowners also can place the washer in a drain ˈpan, which will catch overflowing water and drain it through a pipe. Some areas may require a floor drain as an alternative. Homeowners also must recog nize that noise can be a problem with upstairs laundry rooms. Front-loading appliances may cause more vibration and movement than top-loaders. However, some frontloaders are designed to be quiet. Antivibration pads may help with vibration issues. Before moving their laundry rooms, homeowners should consult with contractors to ensure things go smoothly.

VISA MasterCard

I Your N tial and Agri





Designed and Custom Built by





Call Us For Your Next Building Project We Can Help You With All Phases: Design, Site Work, and Building Construction. "Designed & Built With Care For Over 35 Years."




www.martinconstructionco.com Fleetwood, PA 610-683-6120

pa 817

www.epvmerchandiser.com



David Ruppert, General Contractor 736 North Sixth Street, Hamburg, PA 19526 Ruppertsremodeling@yahoo.com PA030774 610.562.4370 Cell: 484.955.5508 Fully Insured



tion of the home and the value of surrounding homes, beyond homeowners' control. the Appraisal Institute recommends homeowners take the following steps before an appraiser visits their home.

 Clean the house. A dirty home that is full of clutter will not make the best impression on appraisers. Dirty homes may be vulnerable to insect infestations that can lead to structural problems with the home. While a dirty home is not necessarily an indicator of infestations or a reflection of a home's value, a clean home will create a stronger first impression with the appraiser.

• Make any necessary repairs ahead of the appointment. Homeowners who have been putting off repairs should make them before the appraiser arrives. Homes with repairs that still need to be made will likely be valued less than similar

ments before the appraiser arrives. Homeowners who have certain documentation at the can speed up the ready appraisal process. Such documentation may include a survey of the house and property; a deed or title report; a recent tax bill; if applicable, a list of items to be sold with the house; purchase history of the home: and the original plans and specifica-

tions of the home. • Inform the appraiser about recent improvements. Homeowners can inform appraisers about any recent provements to the home and the cost of those improvements. The value of home improvements with regard to a home's appraisal value vary depending on a host of variables, but having such information at the ready can help appraisers make the most informed appraisal possible.





FINANCING

AVAILABLE!*

- Fishing & Hunting Licenses
- Live Bait
- Small Engine Repair
- Blade Sharpening
- Window & Screens Repair
- Interstate Batteries







6344 Route 309, New Tripoli, PA 18066

610-767-6500

Business Hours: Mon.-Thurs. 8 am - 7 pm Fri. 8 am - 6 pm Sat. & Sun. 9 am - 4 pm



REGENT Briggs & Stratton Professional

- ™ Engines Free Floating[™] Mower Deck
- Quick Hitch[™] Mower Deck Removal System



PREMIUM JUST KEEPS GETTING BETTER,

EXPERIENCE THE SIMPLICITY® DIFFERENCE

PRESTIGE

- Suspension Comfort System (SCS[™], 2WD Model only)
- Deluxe Instrument Panel
- EFI Engine Option
- Electric Height-of-Cut





COURIER'

- Fabricated Mower Deck with Limited Lifetime Warranty
- Front or Front & Rear Suspension and Ergonomic Mesh Seat
- Integrated Cargo Bed[†] Foot Assisted Height-of-Cut



🔿 Simplicity

COBALT

- Independent Four Wheel Suspension
- Commercial-Grade Fabricated Mower Deck
- Briggs & Stratton Vanguard[™] Engine
- Foot Assisted Height-of-Cut





BIG IRON

Conquest \$400

On

Prestige

www.windsorpress.com

f 🔽 🕨



Our pet friendly, stylish and durable Lees® carpets offer a 25 Year No Exclusions Stain Warranty - the best in the industry.



SAVE 10%50% 12 MONTHS SPECIAL TOREWID

on select floors featuring Lees® carpets

on purchases made with your Carpet One credit card between 3/2/17 and 4/10/17.

BASTIAN CARPET ON E FLOOR &HOME

ALLENTOWN 6176 Hamilton Blvd. (2.2 miles west of Dorney Park) 610-395-0204 Hours: Monday thru Thursday 9 a.m. to 6 p.m.; Friday & Saturday 9 a.m. to 5 p.m.; Sunday Noon to 4 p.m.

* At participating stores only; not all products available at all locations. Photos for illustrative purposes only. Not responsible for typographical errors. Offer ends 4/10/2017. Offer cannot be combined with other discounts or promotional offers and is not valid on previous purchases. †See warranty guide for details. ©2017 Carpet One Floor & Home®. All Rights Reserved.

**Subject to credit approval. Minimum monthly payments required. See store for details.





"SPRING HOME IMPROVEMENT" SUPPLEMENT TO THE EAST PENN VALLEY MERCHANDISER FOR MARCH 22, 2017



Expect The Unexpected When Renovating A Home

While it is still too soon to tabulate all of the figures from 2016, a quick glance at the data indicates renovations have increased across the country. have And one only need travel through communities to see a greater number of contractors and homeowners working on homes

Tackling any renovation project is an exercise in patience. Renovations can impede on daily activities and cause a certain level of upheaval in homeowners' lives. Homeowners planning renovations also may find that they must have some wiggle room when it comes to both their budgets and their expectations. Remodeling, particularly with regard to older homes, may unveil unforeseen issues that only arise in the face

of the renovation. So what can homeowners expect during a renovation? The following are a few issues

that might arise during home improvement projects. • Dirt and noise: Homeowners can count on dust, debris and noise throughout the renovation process. Dust appears when walls come down or go up, and construction teams typically erect temporary walls or tarps to contain the debris. Air filter-ing systems also can limit dust particles. Noise is unavoidable. If it becomes troublesome, arrange to be outside of the home when the bulk of the con-

struction is taking place. • Delays or schedule changes: Even the best contractors cannot control every aspect of the job. They rely on subcontractors and vendors to do portions of the work. Materials may not always arrive on time, or they may fall short of homeowners expectations. This can push back the project schedule. Homeowners should hope for everything to be done on time,

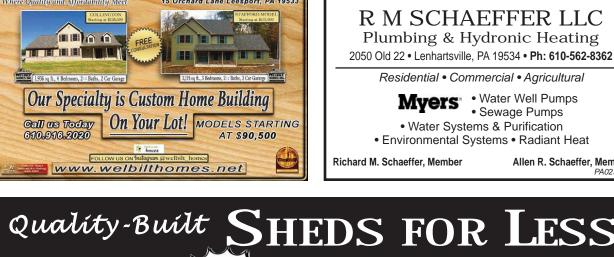
HOMES INC

but it can be less stressful if homeowners anticipate delays and be a pleasant surprise if


there are no delays.Hidden issues: Contractors may uncover all sorts of issues that need to be addressed before a project can progress. Examples include the presence of asbestos (common in older homes), plumbing problems, incorrectly wired electrical systems, and leaks or moisture issues. These problems also can impact the cost of the project, so set aside some money in the budget for unforeseen expenses. Chances are you are going to need some extra money to handle a few surprises during the project.

It's important to expect the unexpected when embarking home renovations. Budgeting for hidden costs, expecting delays and coping with the upheaval to daily schedules are par for the remodeling course. However, the end result is often well worth the time and effort.









Allen R. Schaeffer, Member



www.windsorpress.com



Exceptional Quality Post Frame Buildings... 24' W x 32' L x 10' H\$7,950



	24' W x 40' L x 10' H\$8,950
	30' W x 32' L x 10' H\$8,950
	30' W x 40' L x 10' H\$9,950
109	30' W x 50' L x 12' H\$14,500
	36' W x 48' L x 10' H\$13,950
1.1.1.1	36' W x 48' L x 12' H\$14,950
	40' W x 60' L x 12' H\$17,950
	40' W x 60' L x 14' H\$19,950
	40' W x 80' L x 14' H\$25,950
-	50' W x 96' L x 12' H\$32,500
	50' W x 96' L x 14' H\$34,500
E	60' W x 96' L x 14' H\$42,950
- Aller	60' W x 96' L x 16' H\$44,950
	Prices Include (1) Overhead Door, (1) Entry Door, Delivery, Tax, Materials & Labor. Other Sizes & Building Options are Available.
Cal	for your FREE Quote Today!
	PB1.com • 888-448-2505
rgs, line,	📑 🔛 🔜 🔂 🖬 😰
aven, PA 17972 Like Us on Facebook!	
MD: 121132	DE: 2001105056 VA: 2705128610 WV: WV043315

wood. Use cedar or another wood that resists decay. Once the structure is built, inspect it frequently for damage Site: Look around the landscape for an ideal place to locate the playset. There should be no obstacles that children can hit while sliding or swinging. Avoid overhanging branches and do not place equipment too close to trees or fencing. Try to keep the set out of direct sunlight, which can make components heat up and scald young bodies. • Supervision: Do not leave children alone while they are playing. Prevent children from using the playset in an incorrect manner. • Safety: Follow the directions for installation. Make sure all posts are anchored into the ground securely. Railings should be spaced so that chil-Railings dren cannot get stuck between them. Check that metal components have not rusted and that there is no additional excessive wear. Be sure that no tools or other dangerous items are left around the yard. Backyard playgrounds should be built with safety in mind. Learn the rules of play equipment and yard safety.

for kids' playgrounds, as the chemicals used in the lumber

can leach and young children

may actually bite or pick at the



610-750-2636

www.pinevalleylandscape.com

Full Service Showroom -- Project Managemen Services-- Design Services -- Quality Tile, Hardwood and Laminate -- Installation & Preparation -- Estimates -- Fully Licensed & Insured

> www.dstile.org - OR -Find us on Facebook!

e-Subscribe to the East Penn Valley or Northern Berks Merchandiser at: www.windsorpress.com

Page 6-HI

ID# 461

Pioneer Pole Build

716 South Route 183, Schuylkill H

PA: PA001577 NJ: 13VH00797400



or blend into the background. Many people are now looking to bold colors to make spaces stand out. But choosing a paint color can be challenging. Homeowners look-ing to update walls and complement decor may want to look at some of the more impactful colors that Pantone indicates will be popular for the 2017 season. Primrose Yellow, Lapis Blue, Flame, Pink Yarrow, and Greenery are some of the more eye-catching selections. Once colors are selected, consider these guidelines for using bolder colors in room designs.

• Decide how big an impact you want to make. Are you looking for color overload or just a small focal

dress up otherwise mundane areas, such as the back wall of a cupboard or moldings and trim.

• Try bold in a small space. Many people are surprised at how well bold colors work in small spaces. Powder rooms can be an ideal spot to experiment with paint colors. Try deep colors that can make the area seem intimate and even exotic. Dark, bold hues can be toned down by different accents, such as neutral colored fixtures and towels

 Go bold in the kitchen. Incorporate a splash of color in the kitchen without going overboard. Try an appliance or design fixture in a bright shade. Or paint the inside of the cabinets in your



favorite color and install glass inserts in the cabinet doors so that everyone gets a peek of the color beyond. A neutral kitchen also can be brightened up with the use of silverware, dishes, pots and pans, and other kitchen items featured in hold hues

 Stick to boldness on interchangeable items. Those who like to experiment with color may find that they like to switch out the colors now and again. Instead of having to repaint every few months, use decorative items in bright shades to make swapping out color that much easier. For example, replace area rugs, throw pillows and draperies. Paint over terra cotta flower pots when the mood strikes. · Establish balance. Rely on neutral furniture, rugs, moldings and baseboards if you decide to take bold colors up a notch. This will help create a sense of balance in the room.

Painting is a fun way to experi-ment with color. Many homeowners are not hesitant to use bold shades of color when they learn the right techniques. And because paint is an inexpensive option for making over a room, homeowners who find they do not like a particular color can easily paint over it with a new color.

NEW & USED FURNITURE

WWW.SECONDHANDRULES.COM

Giving Quality Furniture a Second Chance

4th STREET, HAMBURG, PA 610-562-6765

MON., TUES. & WED. 10-5; THURS. & FRI. 10-7; SAT. 10-5; SUN. 11-4 LIKE US ON FACEBOOK!!

www.epvmerchandiser.com





Service Contracts, Budget Plans & Family Discount Programs

610-683-8241 www.russellconradoil.com

111 South Maple Street, Kutztown, PA 19530






- Gasoline Diesel (On & Off Road)
 - HVAC Equipment
 - Sales & Service
 - Boilers
 - Furnaces (Oil & Gas)
 - Heat Pumps
 - Central Air Conditioning
 - 24/7 Emergency Service



Looking For A New Home?



PA015798



Factors To Consider When Choosing Carpeting

When the time comes to choose flooring for their homes, homeowners may be overwhelmed by the vast array of options at their disposal. The choice between carpet and hardwood flooring, laminate or tile is a matter of personal preference. People have long extolled the virtues of hardwood flooring, but carpeting can be just as stylish and provides a host of other benefits as well. Carpeting insulates rooms in the summer and winter, adding that extra level of protection against the elements. Carpeting also absorbs sound in a home. Many appreciate the warmth and cozy feeling of carpet, especially when stepping out of bed. Carpeting also can increase the level of safety at home. According to the Carpet and Rug Institute, carpeting makes areas of play safer and may also reduce the severity of an injury in the event of a fall. Today, there are many different types of carpeting available. Selecting the right carpeting for a room comes down to identifying the level of traffic in a particowners would like the carpet to have and any other needs that fit with their lifestyles. The following guidelines can make carpet shopping a bit easier. TYPE OF CARPETING There are many different types of carpeting, some of which are best suited to certain situations. For example, plush and saxony carpets are better in low-traffic areas. These carpets may show footprints and also vacuum tracks and dirt, but they're higher on the comfort spectrum than other types of carpet. Berber, which is more flat and dense, helps mask stains and tracks. It is durable in high-traffic areas. Textured carpets like frieze are cut from fibers of different heights, so they mask stains and are also softer on the feet than berber. PADDING Padding can impact the way carpeting feels and how long it lasts. It isn't always necessary to purchase the most expensive or thickest padding. However, it

with a thinner pad in low-traffic rooms and beneath dense carpeting like berber. In high-traffic rooms, choose a thicker, more durable padding. Padding prevents carpet backing and fibers from coming apart over time. It pays to invest in a padding that will last as well.

INSTALLATION Select a reliable carpet retailer and installer for your business. Competent installers will lay the carpeting in the correct manner so that it will look beautiful and maintain its durability for the life of the product. Shop around to find the right installer or even do the work yourself if you feel capable.

Take time when shopping for carpeting, which is a substantial investment that can last for many years if the right material is chosen and installed correctly



\$2,000.00 REBATE "440 TRACTOR SAVINGS PROGRAM"

Purchase a New "440" Tractor February 13, 2017 through June 30, 2017 And Receive Either a \$2,000.00 Instant Rebate

- OR -A \$1,000.00 REBATE "AND" A 1-YEAR WARRANTY EXTENSION (3 Total Years Of Warranty Coverage)

ROY STEINER SALES & SERVICE

151 Sousley Rd., Lenhartsville, PA 19534 Phone: 610-756-6150 | steiner151@verizon.net Subject to availability





In climates that have moderate heating and cooling requirements, heat pumps may be able to replace furnaces or air conditioning systems in a home. Heat pumps work by moving heat rather than generating heat. In cold weather, heat pumps will move heat from the outdoors into a home. Conversely, in summer, the heat pump will move heat from a home into the outdoors. According to the heating and cooling experts at Trane, heat energy is present even in air that seems too cold. Trane advises homeowners to think of heat pumps as heat transporters constantly moving warm air from one place to another. Heat pumps work in much the same way as refrigerators or traditional air conditioning systems. A refrigerant is pumped, and heat will move to that cooled refrigerant because heat likes to seek out cold air. Then the warmed refrigerant is used to create warm air inside the home. An air-toair heat pump extracts heat from outside air. A ground-source heat pump will cost more, but it draws heat from the earth. The process can be reversed during the cooling season to move heat from inside to outside.



Buildings by

WOOD ORIGINALS!

• SERVICE & EXPERIENCE

Wood Originals has been serving customers since 1990. We will be happy to come with you to your building site, sit down with you and review your ideas, and offer suggestions.

WORKMANSHIP

Our buildings are built by our employees, many of which have been with us for years. We back our buildings with a 2-5 year workmanship warranty.

• QUALITY MATERIALS

We offer a concrete column post which eliminates wood posts in ground as well as many other options.







"SPRING HOME IMPROVEMENT" SUPPLEMENT TO THE EAST PENN VALLEY MERCHANDISER FOR MARCH 22, 2017





PURCHASE \$100 ITEM AND GET 1 TICKET \$500 GETS 2 TICKETS • \$1,000 GETS 3 TICKETS • \$5,000 PLUS GETS 5 TICKETS



and when their creatures. colonies become too large, fly-ing ants will spread out in search of new territories and to establish new queens. This mobility may also be coupled with an increasing number of ants marching on the ground and scaling walls.

Although many species of ants are harmless, homeowners do not want to see ants inside their homes, especially in large num-bers. The following strategies can help homeowners address ant infestations this spring.Identify the type of ant around

your property. Consult with online guides or books to identi-

boric acid can help control populations. Ants will bring tainted food back to their colonies and perish.

ant

Keep a clean house. Use vine-gar, soap and water to clean areas where ants are seen.
Many leave a scent trail of pheromones to tell others where to go for a food source.
Treat carpenter ants at the

source. Carpenter ants will not bring back food to the nest. Instead, sprinkle diatomaceous earth, or DE, around outdoor nests to eradicate colonies.

· Work with an exterminator. If home remedies do not work, consult with a trained exterminator.







Appliance Sales, Installations & Repairs including Water Heaters Factory Trained Technicians Family Owned & Operated for Over 70 Years

Licensed & Insured 610.683.7324 15085 Kutztown Rd., Kutztown, PA 19530

www.erbelectrickutztown.com

PA 027347 Free Estimates!





THE EQUIPTER ROOFER'S BUGGY

- Roof Tear-Offs
- 2nd Floor Remodels
- Plaster/Lathe Debris
- Mulch/Stone
- Haul/Lift Building Supplies
- Many Other Uses
- Towable
- Self-Propelled
- Dumps in All Positions
- Holds 22 Sq. Shingles (4 Cu Ft)
- Return It Late (up to 8pm)
- Return It Full We take the trash!

Delivery & Dump Available Fees Apply

Serving Schuylkill, Berks, Lehigh, & Lebanon County



and formed by being split from

tiles add texture and elegance to a roof, says HGTV. Clay or concrete tiles are very durable and quite heavy, so they must be installed by a professional. These tiles can make Mediterranean-, Spanish- or mission-style houses stand out even more. Their long-lasting nature can help offset the

aluminum or alloy, making them an eco-friendly choice. Metal roofs also reflect the sun's rays and can be an energy-efficient option in hot climates

ing materials available in roofing products, slate is fireproof and comes in various natural colors and shapes. Once installed, slate requires very little mainte-nance. However, slate can be cost-prohibitive because its delicacy and weight requires extra roofing support and professional installation.

Changing a roof means years of improved performance and an instant uplift to the look of a home.

1136 Center Turnpike Rd., Route 61, Orwigsburg, PA 17961 Just 7 miles North of Cabela's on the left hand side at the light. Tues. - Sat. 10 am to 5 pm, Sun. Noon to 4 pm - All Major Credit Cards Accepted

Page 11-HI

570-985-RENT

TheRoofersAdvantage.com

bedroom

living

Financing Available for Qualified Buyers
Service After the Sale is Our Commitment

· Contracted Improvements





\$35,9

14' x 52

Family Owned & Operated For 56 Years

Cover Your Team with Brand New Tees!

Look Professional



www.fastenerplaceinc.com

137 Schuylkill Ave., Hamburg, PA 19526

484-660-3432 Mon. to Fri. 8 to 4:30

• 2 FREE shirts with every 12!

about spending a spring weekend

indoors cleaning and clearing away a season's worth of clutter.

But homeowners who organize their spring cleaning projects can

ensure such efforts take just a weekend or less.

• 2 FREE screens with new orders!

*Offer good thru May 2017

Free Delivery!

CALL TODAY! 484-660-8003 missionscreenprinting.com



mmitments or advance that you can avoid make ing plans on a given weekend. While it might not make for the most eventful weekend, it will greatly increase your chances of getting everything cleaned and cleared out in two days. DO YOUR HOMEWORK. Homeowners who want to com-plete their spring cleaning in a sin-gle weekend should do their homework with regard to finding local recycling centers or charita-ble organizations to whom they intend to donate items. Many charitable organizations will come to private homes to pick up donations, but such pickups often must be arranged in advance rather than on the morning of the day homeowners want items to be taken away. In addition, if recycling will be a part of your spring cleaning efforts, familiarize yourself with the weekend hours of nearby recycling plants so you can drop items off on your cleaning weekend instead of leaving them lying around to be donated later. Spring cleaning might not seem to be the most enjoyable way for

homeowners to spend a weekend. But planning ahead and making efficient use of the time

available to them can help home

owners tackle their spring clean-

ing projects in a single weekend.



SAVE UP TO

\$1,700

in rebates OR up to

72 months 0% interest.*

610-965-0990 www.ddheat-cool.com 200 East Penn Avenue, Alburtis, PA 18011 The Valley's Only Lennox Premier Dealer PA 003114

LENNOX

FINANCING

OFFER*

OR

WITH THE PURCHASE OF A QUALIFYING LENNOX® HOME COMFORT SYSTEM

Receive \$10 Off of a Preventive Maintenance Check

(1st tme customers only)

Schedule between March 13, 2017 and June 9th, 2017

I FNNDX

*OFFER EXPIRES 6/9/17.

*On a qualifying system purchase. Lennox system rebate offers range up to \$1,700. Some restrictions apply. One offer available per qualifying purchase. See your local Lennox Dealer or www.lennox.com for details.

©2017 Lennox Industries Inc. Lennox Dealers are independently owned and operated businesses

Is It Time To Update Your Home's Electrical System?

The invisible systems in a home often are taken for granted. When such systems are working as expected, daily life moves along smoothly. However, when a system goes awry, it can negatively impact routines and may create a dangerous home envi-ronment. This is especially true when something goes wrong with a home's electrical system. Faulty wiring is a leading cause of residential fires. Many homeowners, particularly those who live in older homes, might be living in properties that have outdated electrical systems. Having old wiring and/or insufficient amperage in a house can endanger residents. It also may damage appliances and make it difficult to sell a property in the future.

It can be difficult to gauge exactly when to overhaul an electrical system. Unless circuits routinely trip or lights often dim, homeowners may put off the work. But degrading wires or overextend-ed circuitry can pose a fire risk, so it is best to address electrical systems promptly. Home inspections may uncover

electrical problems. Some homeowners may discover potential trouble while making renovations that require opening up walls or tearing them down, exposing the wires. Still other homeowners learn about electrical systems when they're adding new, large appliances or other gadgets that consume more power than existing items. These devices may continually cause power outages in the house, such as tripping the circuit breaker or popping a fuse. When it comes time to update the electrical system, it is always best to work with licensed and bonded electricians who have the expertise to work with electrical wiring without getting injured. This is not a do-it-yourself type of job since it requires specialized training.

Electricians likely will recom-mend upgrading the electrical panel to bring more power from the utility poles into the home. This can include replacing the existing meter and circuit breaker box to allow it to handle more power or replacing items that are obsolete or dangerous. Many older homes are only

capable of handling a minimum number of amps, utilizing just a few circuits. But nowadays, when homeowners have far more electronics in their homes than they once did, increased demand on electricity can overload a circuit (all of the outlets linked on one wire). Tripping a circuit breaker is a safety measure to prevent the wire from becoming overheated and causing a fire. However, in some old systems, the circuit breaker will not trip, and this can be problematic.

Rewiring a home is another step. Wire insulation can deteriorate over time, and new wires may be needed. This can be messy and

Family Owned & Operated For 75 Years

Major Appliances Sales & Service

Bosch • Speed Queen

Electrolux • GE

Whirlpool • LG

KitchenAid • Maytag





time-consuming, but it's a small price to pay for safety. When rewiring an electrician also may suggest new outlets. Many home building codes now require out-lets with ground fault interrup-tors, or GFIs, in kitchens, bathrooms and other rooms exposed to moisture. Some older homes may not even have threepronged outlets, so this will necessitate an update as well. Electrical systems are the heart of a home, delivering power where it is needed. It is essential to keep such systems up-to-date so they can handle the power demands of everyday life.

Tips To Make An Older Home More Energy Efficient

SINCE 1984"

Lic #PA-119013

TOM SUESS LAWN CARE

Lawn Care, Landscape, Mulch & Topsoil,

Shrubbery Trimming, Planting,

Fertilizing, Walls & Patios and more

(full service)

TOM SUESS

Owner / fully insured

National Fire Protection Association

The authority on fire, electrical, and building safety

(MS)- While new homes are being built to be more energy efficient than ever before, thanks to a growing green building movement and increasingly strict building codes, the age of existing dwellings continues to pre-sent challenges. More than 40 percent of the housing stock in the United States was built before 1969 and simply wouldn't stand up to today's standards. Yet, much can be done to help homeowners improve their building envelope to reduce energy use and increase efficiency.

Improving your home's energy efficiency can help save money, keep you more comfortable, reduce pollution, and prevent global warming. Try these five simple measures to maximize the energy efficiency of your home:

tas129@aol.com

1. Seal cracks and gaps around your home's windows, doors, and vents. These can be a considerable source of energy loss, allowing conditioned air to escape and unconditioned air to infiltrate your home, placing stress on your furnace and air conditioner in the process. An easy DIY solution is to caulk around windows, doors, and vents, and install or replace worn weatherstripping. An average home loses up to 30 percent of its energy through air leaks, so sealing your home is a worthwhile exercise.

2. Top up or replace old insulaed attic is a primary source of energy loss. Also, over time, some types of insulation can settle and compact, allowing heat to escape through gaps.

3. Insulate basement headers. Uninsulated basement headers

& MD

Reading, PA 1960 **1610-488-6588** Call The Septic Professionals Home: 610-926-7934 Cell: 610-780-7580 5874 Old Rt. 22, Bernville PA006352 WE HAVE SPECIALIZED IN **ROOFING & SPOUTING**

WE REPAIR/INSTALL

Backhoe Service

owner@mrjoeschimney.com

www.mrjoeschimney.com

K&W SEPTIC

Specializing In On-The-Job Repairs

• Pumps Installed For Sand Mounds

• Tanks Located & Dug Open

Risers & Bafflers Installed

Lines Opened & Repaired

24 Hours A Day - 7 Days A Week & Holidays

SERVICE

WE CLEAN


Cesspools

· Septic Tanks

Holding Tanks

Serving

BERKS COUNTY



Residential & Commercial Roofs



1-877-765-3227

www.postframeprecision.com | www.pfppolebuildings.com

Roof Repair & New Roofs

- FOR QUALITY WORK AT REASONABLE RATES
- Fully Insured For Roofing
- FREE ESTIMATE ON REPLACEMENT ROOFS
- SEAMLESS GUTTERS

TERRY HARTMAN Roofing Contractor 610-395-3889 **MERTZTOWN, PA** PA20597

www.epvmerchandiser.com







550 Dalton St. (Emmaus Ave.), Emmaus, PA 18049, 610.965.2544 www.reinhardtawning.com Mon. thru Fri. 8:30 AM - 5 PM; Sat. 8:30 AM - Noon; Closed Sun

Page 14-HI

Fleetwood **Building Block, Inc.**



- Concrete Pavers
- Retaining Walls
- Masonry Supplies
- Natural Wall Stone
- Patio Blocks
- Stone Veneer
- Pond Supplies
- Decorative Stone (bag or bulk)
- Paver Sealers and Cleaners
- Rubber Mulch

Visit our 15,000 sq. ft. display area anytime there's daylight.

We Have A Full Staff of Certified Instructors To Help You With Your Projects...FREE!!! In Business For Over 65 Years!

240 West Main St., Fleetwood, PA 19522 Ph.: 610-944-8385 • Fax: 610-944-0827 • Visit us at: www.fleetwoodblock.com Hours: Monday thru Friday 7 a.m. to 5 p.m.; Saturday 8 a.m. to Noon VISA Mastercard Masses



Bring More Natural Light Into A Home


Maximizing natural light in a home is a smart and sometimes low-cost renovation. Homes that are dark and drab can drain energy levels and reduce productivity. In addi-tion, dark rooms may not be inviting places to gather as a family or when entertaining. Certain factors contribute to a dark

home. Houses that face north or east may not get the same level of sunlight as those that primarily face south and west. Geographic location also plays a role in the amount of natural sunlight. Mountains, buildings and even latitude can affect the amount of natural light that enters a home.

The style of a home and its attributes also may create dark conditions. Deep house eaves as well as small

windows or too few windows also can contribute to a deficit of light indoors. A major remodel certainly can remedy the situation. However, there also are other less-extensive strategies to improve natural light. Assess the situation before renovating. Walk around the house and determine which rooms get the most light and which conditions may be contributing to the problem in other areas. Dark floors and walls may be absorbing natural light and compounding the situa-tion. You may find that only one or two rooms need attention, saving you the cost and effort associated with a major home overhaul.

 Lighten up window treatments. Heavy drapes or thick blinds can be replaced with translucent alter-



Specializing in Armstrong & Congoleum **No Wax Sheet Vinyl Floors**

GLENN R. GRESSLEY Carpet, Linoleum, Tile - Sales - Installation 610-683-8905

natives. Translucent shades will allow light into the room without

New Smithville

compromising privacy.Use mirrors strategically. A mirror placed opposite a window will reflect light all around the room. This can make a small room seem larger and a dark space instantly briahter.



www.mower-recycler.com Berks & Surrounding Areas 610.944.3047 Free Removal • Quick Friendly Service



Kitchens Baths Sunrooms Custom Homes

Siding Roofing Replacement Windows Additions

TO EASE YOUR

BUILDING PROJECT

D.J. HESS

Construction **Building and Remodeling** 610-682-0844

16 Lobachsville Rd., Fleetwood, PA 19522 PA002438

Install new windows and doors. If the budget allows, installing larger windows in a home will allow more natural light in. French doors or sliding doors also may make a home's interior more bright. Think about adding windows to a side of the house that has none, or increase the size of the windows on the side of the house that gets the most light.

Maximize sunlight from above. Skylights will bring light into a home as the sun passes overhead.

 Use reflective decor. Reflective surfaces, including glass and metal, can brighten up a room and diffuse light around a room. Glossy backsplashes, pendant lighting and shiny metal that reflect light can increase the natural light, balanc-

Prune trees regularly. Cut back branches and keep trees tidy to maximize sunlight. Avoid planting tall shrubbery in front of windows. • Routinely clean windows and glass doors. Dirt and other grime can prevent light from getting through. Regularly give windows a thorough washing.

Natural light is an important com-modity in a home. Sunlight can improve mood and go a long way toward keeping home occupants healthy and happy.



Quadra-Fire 5700 Step Top Wood Stove

Stop By Our Showroom To See All Our Stoves.

Quadra-Fire QF135FB

Gas Insert

e-Subscribe to the East Penn Valley or Northern Berks Merchandiser at: www.windsorpress.com

Page 16-HI

Quadra-Fire Topaz

Gas Stove